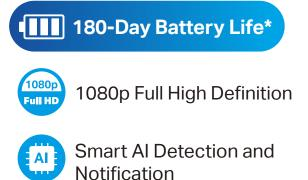


Smart Wire-Free Security Camera System Model: Tapo C400S2

Smart. Secure. Easy.















Highlight

Smart AI Detection and Notification

Smart Al identifies people, pets, and cars, notifying users as needed.

Flexible Storage Choices

Save recorded videos on the hub-installed microSD card[†] (Up to 256GB) or using Tapo Care** cloud storage service.

Features



180-Day Battery Life*

The rechargeable and removable battery with a low-power protocol extends your usage.



1080p Full HD Live View Check 24hrs clear live view through the Tapo app.



IP65 Weatherproof

Helps Tapo C400S2 perform well even in harsh environments with rain and dust.



Sound Alarm

Trigger sounds as an alarm when motion is detected.



Wire-Free Placement

No wires means you can place the cameras almost anywhere inside or outside – whatever works for you!



Two-Way Audio

Communicate in real time through a built-in microphone and speaker.



Activity Zone

Notifies you when activity is detected in your specific zone.

Ptp-link | tapo

Specifications

Camera

- · Image Sensor: 1/3"
- Resolution: 1080p Full HD (1920 × 1080 px)
- Night Vision: 850 nm IR LED up to 49 ft/15m
- · Lens: F/NO: 2.0±5%; Focal Length: 3.15mm±5%
- · View Range: 114°

Audio

- · Audio Communication: 2-way audio
- · Audio Input & Output: Built-in microphone and speaker

Video

- · Video Compression: H.264
- · Frame Rate: 15fps
- · Video Streaming: 1080p
- · Audio Compression: G.711

Activity Notifications

- Input Trigger: Motion detection, Person detection, Pet detection, Vehicle detection.
- Output Notification: Notification, Snapshot(Tapo care), Clips(Tapo care).

Network

- · Wireless Protocols: IEEE 802.11b/g/n, 2.4 GHz
- · Frequency: 2.4 GHz
- · Wireless Security: WPA/WPA2-PSK
- Security: 128 bit AES encryption with SSL/TLS
- · Protocol: TCP/IP, ICMP, DNS, HTTPS, TCP, UDP

Ptp-link | tapo

Specifications

Hardware

- · Camera Button: Reset/SYNC Button
- · Camera Indicator LED: System LED
- · Hub Button: Reset Button; SYNC Button
- · Hub Indicator LED: System LED
- · Camera Adapter Input: 100-240V, 50/60Hz
- · Camera Adapter Output: 5.0V, 1.0A
- · Hub Adapter Input: 100-240V, 50/60Hz, 0.3A
- · Hub Adapter Output: 9.0V, 0.85A
- External Storage: microSD card slot [†](Supports up to 256 GB)
- Camera Dimensions (Lx W x H): 4.35 x 2.52 x
 2.52in. (110.6*64.2*64.2mm)
- Hub Dimensions (L x W x H): 2.8 x 2.8 x 1.2 in. (71.45*71.45*31.25mm)

*180-day battery life is based on TP-Link's laboratory testing with 10-20 triggered events per day. Actual battery life may vary based on device settings, use, and environmental factors. **Tapo Care needs to be subscribed separately.

Others

- · Certification: CE, RoHS, RCM
- · Package Contents:
 - Tapo C400 Cameras (Battery Included)
 - Tapo H200 Hub
 - USB Adapter
 - USB Adapter Cable
 - DC Power Adapter
 - Mounting Screws
 - Mounting Templates
 - Camera Brackets
 - Quick Start Guide
 - RJ45 Ethernet Cable
- · Operating Temperature: -20 $^\circ$ C ~45 $^\circ$ C (-4 $^\circ$ F ~113 $^\circ$ F)
- Storage Temperature: -20°C ~60°C (-4°F~140°F)
- · Operating Humidity: 10%~90%RH, Non-condensing
- Storage Humidity: 5%~90%RH, Non-condensing

[†]microSD card needs to be purchased separately.

Specifications are subject to change without notice. All brands and product names are trademarks or registered trademarks of their respective holders. ©2022 TP-Link

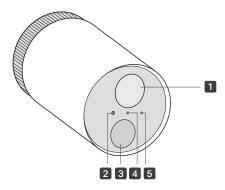


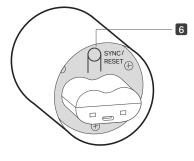
Device Appearance

Front

Back

Hub Appearance





1 Lens

4 Status LED

Indicate the status of your camera.

5 Microphone

3 Motion Sensor

2 Light Sensor

6 SYNC/RESET Button

While the camera is powered on: Press for 1 second: Pair with the hub Press and hold for about 5 seconds: Reset the camera



1 SYNC Button

Press to pair with the camera, or silence the hub when it rings.

2 RESET

Use a pin to press and hold for about 5 seconds until the hub LED quickly blinks red to reset the hub.

3 microSD Card Slot

Insert a microSD card to record camera videos locally. Initialize the microSD card within the Tapo app first. •microSD card not included.

4 Status LED

Indicate the status of your hub.