



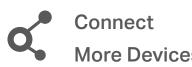
# AX3000 Wi-Fi 6 Range Extender

Boost your Wi-Fi













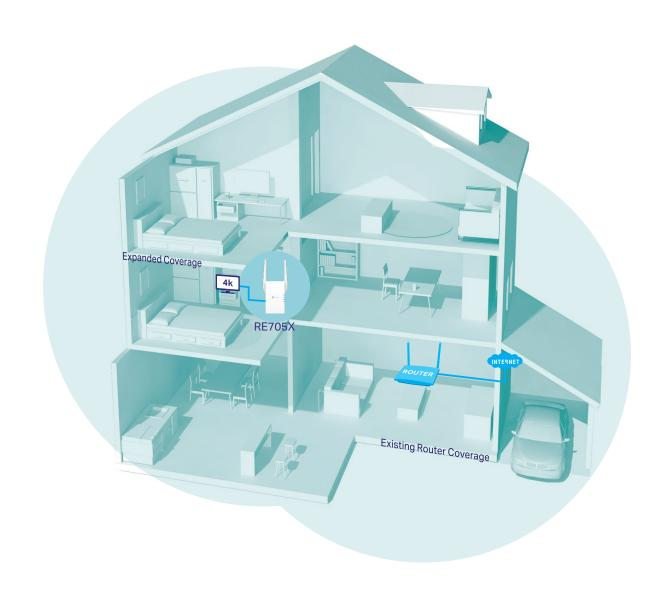




## Highlights

#### Extend AX3000 Wi-Fi to Your Whole Home

Works with any Wi-Fi router to eliminate Wi-Fi dead zones, and blanket your home with stable, super-fast, seamless Wi-Fi via OneMesh $^{TM}$ .







#### Faster Wi-Fi 6 Speed

Experience explosive Wi-Fi speeds up to 3 Gbps with the wider 160 MHz channel.<sup>†</sup>



#### Larger Capacity

Wi-Fi 6 builds a more efficient network that increases the average throughput by 4 times and servers more devices.<sup>^</sup>



#### **Ultra-Low Latency**

Take advantage of ultra-low latency to enjoy smoother online experience.



#### Save Clients' Battery Power

Target Wake Time schedules the connection time of battery-powered devices to reduce their power consumption.\*



#### Adaptive Path Selection

Keep your network running at top-speed by automatically choosing the fastest connection path to the router.



#### **Access Point Mode**

Create a new Wi-Fi access point to enhance your wired network with Wi-Fi capability.



#### Easy Setup Within Minutes

Easy setup and management via WPS button/Tether app/Web UI.

## Highlights



RE705X is more than a traditional range extender. It creates a Mesh network by connecting to a OneMesh<sup>™</sup> router for seamless whole-home coverage.



#### Wi-Fi Dead-Zone Killer

Eliminate weak signal areas with Wi-Fi coverage for the whole house.



#### **Uninterrupted Roaming**

Enjoy uninterrupted streaming, surfing, and more—even when moving around your home.



#### One Wi-Fi Name

Stay connected to the same network name in every room.



### Easy Setup and Unified Management

Push the WPS button to set up a Mesh network you can manage from the Tether app or web UI.



Check more info about OneMesh technology and full list of OneMesh extenders/routers at: https://www.tp-link.com/onemesh/RE705X

### Wi-Fi 6 Range Extender



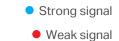


#### **Secure One-touch Connection (WPS)**

Instantly connect the extender to a router without further configuration.

#### **Smart Signal Indicator**

See signal to find the best spot to extend Wi-Fi.



**Gigabit Ethernet Port** 

Plug in to give wired device network access, ideal for high-bandwidth intensity.








<sup>\*</sup>More compatible devices coming soon

### **Features**







### Ease of Use

- · Intuitive Web UI- Ensures quick and simple installation without hassle
- · Fast Encryption One-touch wireless security encryption with the WPS button
- Hassle-free Management with Tether App Network management is made easy with the TP-Link Tether App, available on any Android or iOS device
- · Online Upgrade Keeps you informed of the latest firmware and allows online updating on the web UI

### Speed

- Ultimate Wireless Speed Combined wireless speeds of up to 574 Mbps (over 2.4 GHz) and 2402 Mbps (over 5 GHz)<sup>†</sup>
- Support Wi-Fi 6 Turbocharge your devices with wireless speeds of up to 3.0 Gbps
- Adaptive Path Selection Keep your network running at top-speed by automatically choosing the fastest connection path to the router

### Reliability

- Simultaneous Dual Band Separate Wi-Fi bands enable more devices to connect to your network without a drop in performance
- Reliable Connection Internal antennas for optimal Wi-Fi coverage and reliable wireless connections
- Ultra-Low Latency Take advantage of ultra-low latency to enjoy smoother online experience

### Specifications

#### Hardware

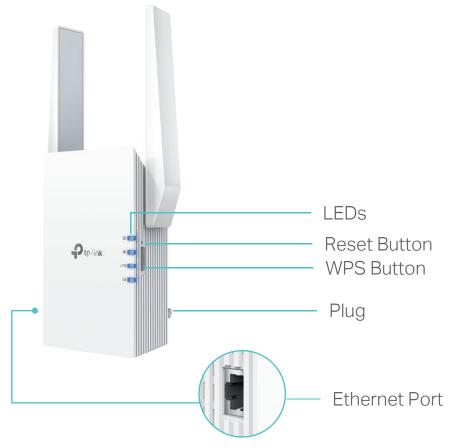
· Button: WPS Button, Reset Button

· Port: 1 Gigabit Ethernet Port

· Antenna: 2 External Antennas

· Power Consumption: 13.5W

• Dimensions (W × D × H): 2.9×1.8×4.9 in. (74.0×46×124.8 mm)



#### Wireless

- Wireless Standards: IEEE 802.11a/n/ac/ax 5 GHz, IEEE 802.11b/g/n/ax 2.4 GHz
- · Frequency: 2.4 GHz and 5 GHz
- · Signal Rate: 574 Mbps at 2.4 GHz, 2402 Mbps at 5 GHz
- Transmit Power: FCC: 2.4 GHz ≤ 23dbm, 5 GHz ≤ 23dbm
- · Reception Sensitivity:

5 GHz:

11ax HE80 MCS0: -88dBm, 11ax HE80 MCS11: -58dBm 11a 6Mbps: -94dBm, 11a 54Mbps: -76dBm 11ac VHT80 MCS0: -91dBm, 11ac VHT80 MCS9: -63dBm 11ax HE160 MCS11: -57dBm, 11ax HE160 MCS0: -88dBm 11ax HE40 MCS11: -63dbm, 11ax HE40 MCS0: -93dbm 2.4 GHz:

11ax HE40 MCS0:-93 dBm, 11ax HE40 MCS11:-63 dBm 11g 6Mbps:-95 dBm, 11g 54Mbps:-77 dBm 11n HT40 MCS9:-72dBm

- · Wireless Function: Enable/Disable Wireless Radio, Wireless Statistics
- · Wireless Security: WEP, WPA, WPA2, WPA3

#### Others

CertificationFCC, RoHS

· System Requirements

Microsoft Windows 98SE, NT, 2000, XP, Vista™ or Windows 7, 8, 8.1, 10, MAC OS, NetWare, UNIX or Linux

Internet Explorer 11, Firefox 12.0, Chrome 20.0, Safari 4.0, or other Java-enabled browser

Package ContentsWi-Fi Range Extender RE705XQuick Installation Guide



For more information, please visit

https://www.tp-link.com/home-networking/range-extender/RE705X/

or scan the QR code left

02021 TP-Link

†Maximum wireless signal rates are the physical rates derived from IEEE Standard 802.11 specifications. Actual wireless coverage per ft² are not guaranteed and will vary as a result of network conditions, client limitations, and environmental factors, including building materials, obstacles, volume and density of traffic, and client location.

<sup>‡</sup>The product may not be compatible with routers or gateways with firmware that has been altered, is based on open source programs, or is non-standard or outdated.

§Uninterrupted Roaming is designed for devices that support the 802.11k/v standard.

<sup>a</sup>Up to 4x Capacity refers to 4x increase in median throughput under dense environment compared to 11ac wave 2 range extender

\*Saving clients' battery power requires clients to also support the 802.11ax Wi-Fi standard. Actual power reduction may vary as a result of network conditions, client limitations, and environmental factors.